





is an effective online skills development programme, specifically designed to help students succeed in their HKDSE English Language Examination Reading Paper.



Content

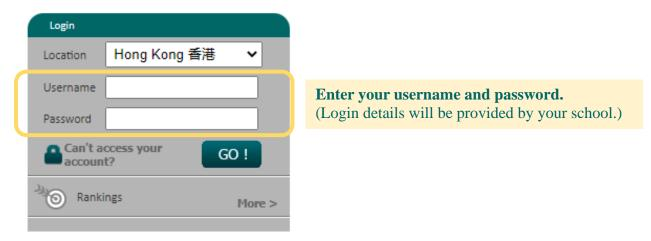
PC or	Mac Users	3
I.	Log in and Get Ready	3
	Start Learning	
	More Learning Support	



For PC or Mac Users

I. Log in and Get Ready

Step 1: Visit www.wiseman.com.hk and log in

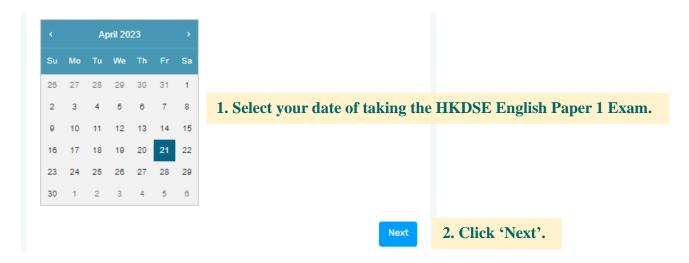


♥ Gentle Reminder: Change your password immediately after your initial login.

Step 2: Select the Learning Programme (if any)



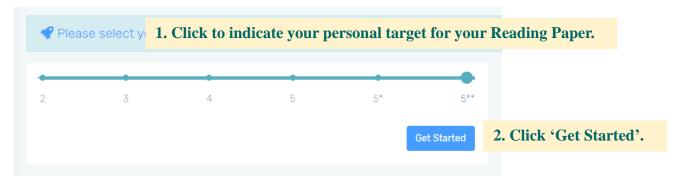
Step 3: Input the Date of Exam (for first-time login only)



♥ Gentle Reminder: The date off exam can be modified on the dashboard later.

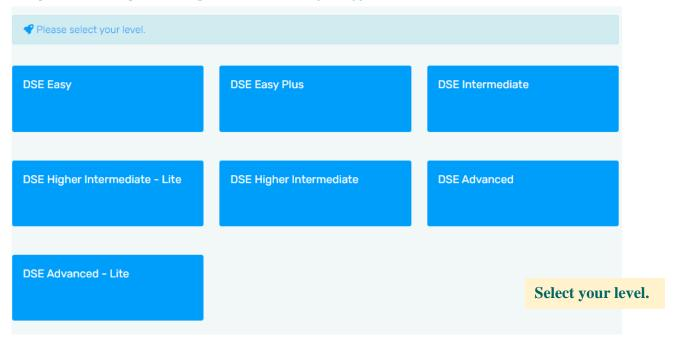


Step 4: Input your DSE target (for first-time login only)



♥ Gentle Reminder: The target can be adjusted anytime on the dashboard.

Step 5: Select your Programme Level (if any)



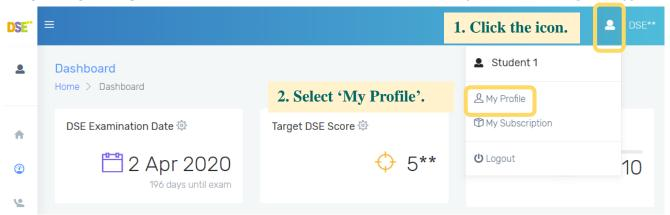
♥ Gentle Reminder:

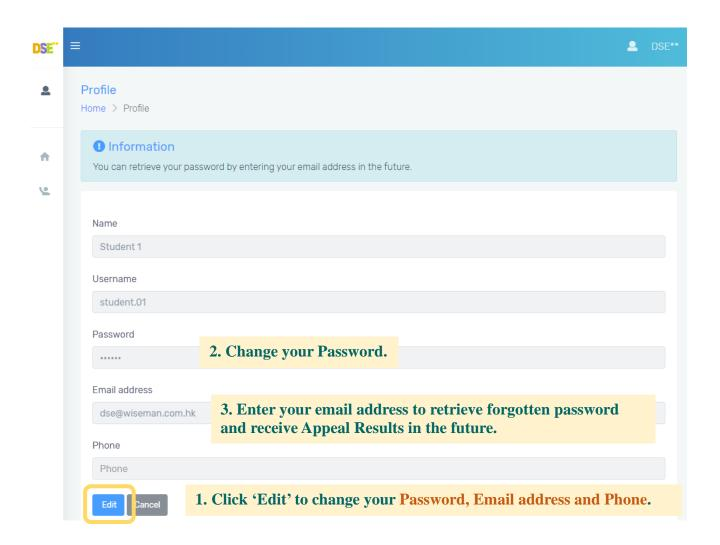
If you do not see this page, you have been assigned a level by your teacher.

If you see more than one level, you will be informed of your entry level by your teacher.



Step 6: Update your Personal Information and Password (for first-time login only)

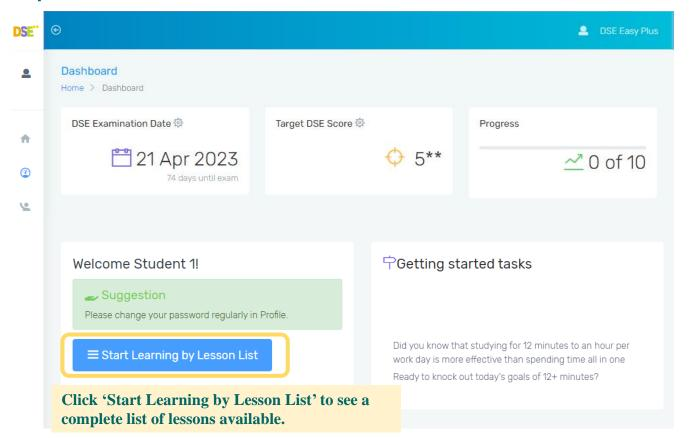






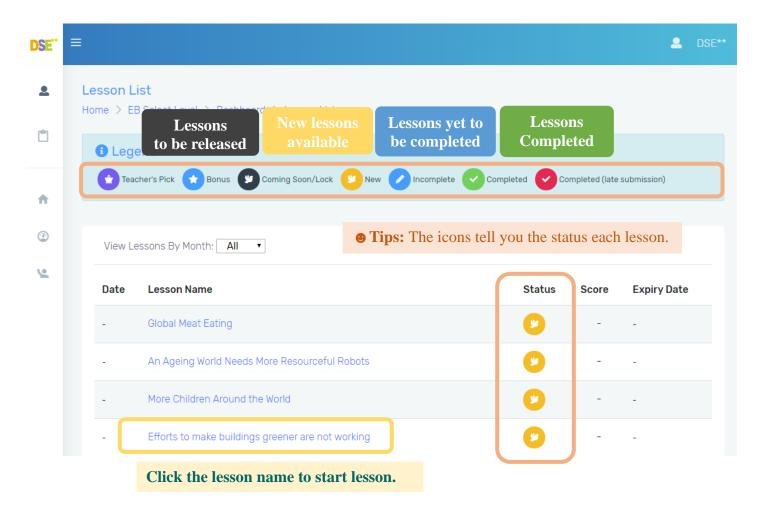
II. Start Learning

Step 1: View available lessons





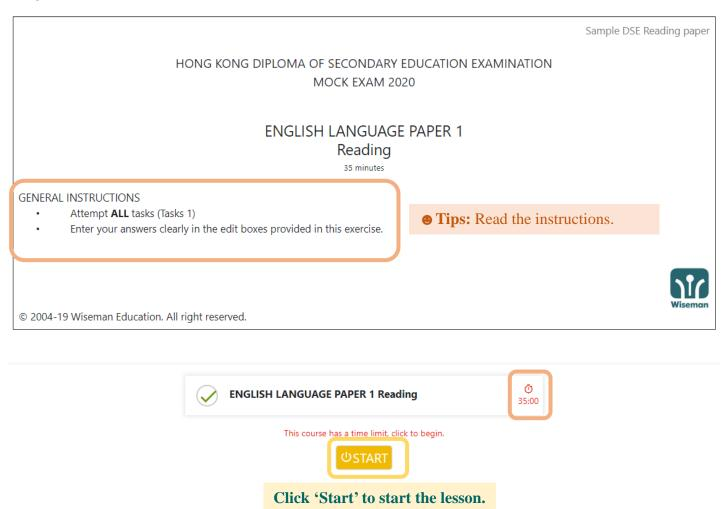
Step 2: Select Lesson



♥ Gentle Reminder: The **Expiry Date** tells you the **deadline** of each lesson. Manage your time well!

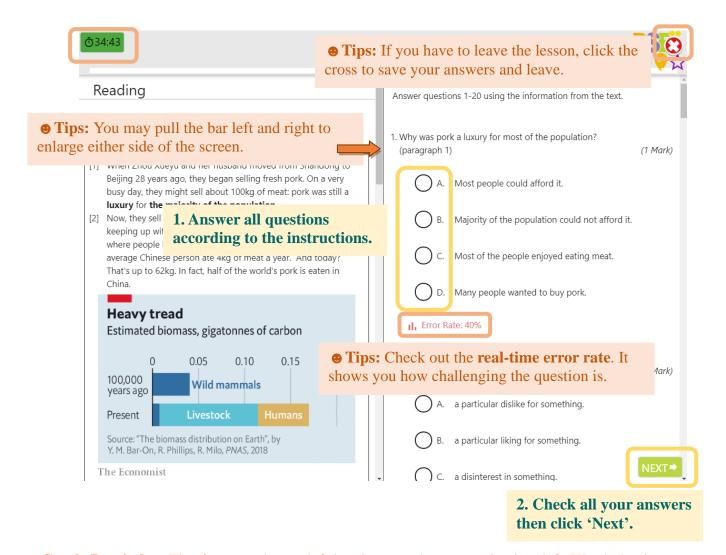


Step 3: Start a Lesson



♥ Gentle Reminder: If the selected lesson has a **time limit**, the lesson will be submitted automatically once the time is up. Timer still goes on even when you leave the lesson.

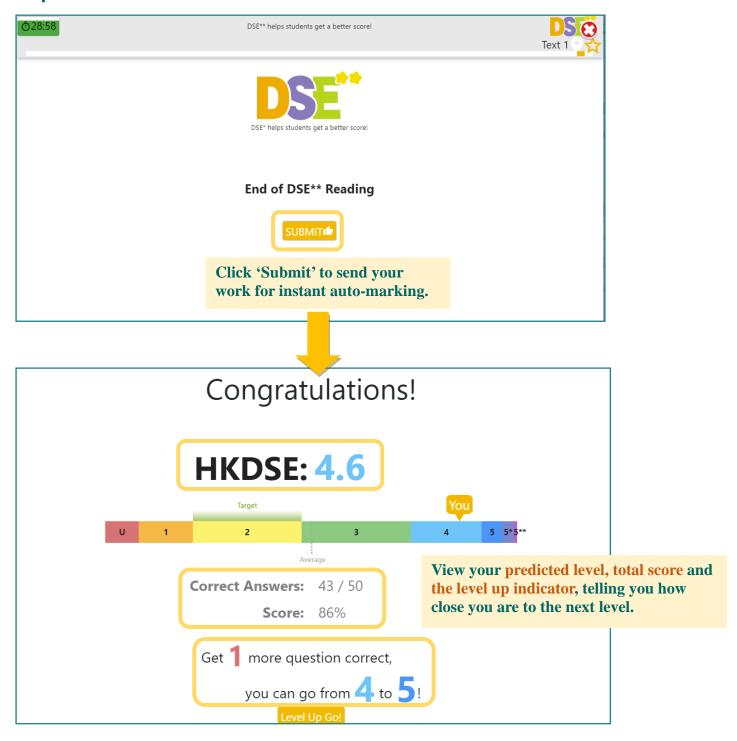




♥ Gentle Reminder: The **timer** on the top left-hand corner shows you the time left. Watch the time.

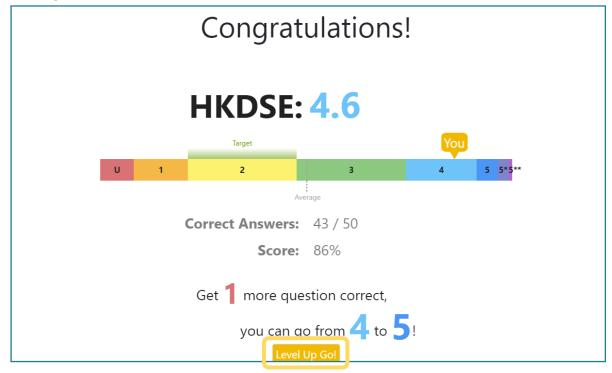


Step 4: Submit Your Work and View Results





5: Improve Yourself



Click 'Level Up Go' to view your mistakes, read skill analysis and question explanations.

♥ Gentle Reminder: Look for indications in blue. They tell you which questions you should work on first to achieve a level-up.

6. Appeal



To appeal for second marking, click 'Appeal'. The Appeal Results will be sent to your registered email.


*Update your registered email in 'My Profile' (See page 5)



III. More Learning Support

Method 1: Learning Notes

Explore other learning support on your dashboard, such as the Learning Notes



^{*}You need to have Acrobat Reader (version 7.0 or above) to view the files. You are recommended to upgrade the Acrobat Reader to the latest version (http://get.adobe.com/reader/)



Method 2: Visit www.wiseman.com.hk and obtain more support





Initiatives



Innovation





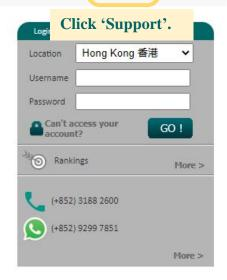




























Support

Please check FAQ to learn about our suggestions for problems or contact us!

Frequently asked questions:



Click "DSE** to view FAQ.

- FAST
- Fun and Friends SD
- SD2
- Sounds of English
- SAS

Method 3: Directly send us your enquiries and feedback

We will respond to your service request within 1 working day. (Mon-Fri: 9am-8pm; Sat:9am-1pm)

- dse@wiseman.com.hk
- 0 3188 2600
- 9299 7851